

Ladder

ast check 07/03/2016

AUUU SALA



Installation example



ACCESSORIES

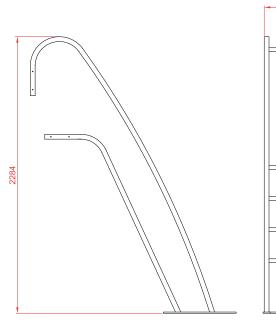


Ladder

ef. KP4015

600

A LUL A



Dimensiones generales (en milímetros)

Technical information.

Materials: Manufactured in Ø40 mm. curved tubular steel. Welded to anchor plate.

Finishes: Baked paint in various colors.

Net: Rope Hérkules de Ø16 mm. with steel soul.

Installation: Anchored to the playground with 8 screws.

Technical data.

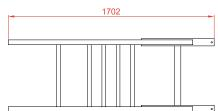
Assembly: 2 pers. Weight: 100 Kg. Total hight: 2,28 m. Free fall height: 1,50 m. Dimensions: 1,7 x 1,06 m.

For further information.

Contact us. KIWI PLAYGROUNDS & WOODS. C/ Foia, 13 Pl. Alqueria de Moret 46210 Picanya (Valencia) Tel. +34 963 313 677

E-mail: kiwi@kiwipw.com

Web: www.kiwipw.com The company reserves its right to apply any modifications or changes to their products.



Installation.

- Anchoring to the floor with 4 expansion bolts. Finished with compacted material coating either continuous wet-pour rubber surfacing or rubber tiles.

Maintenance.

- Check: All fixing points, screws and bolts must be periodically checked and they will be tightened and adjusted again if necessary. The checking date must be annotated in order to establish a control.

Inspections.

- Routine Inspection: A visual and functional inspection must be carried out every 3 months in order to check that the module has not suffered any harm due to vandalism or mishandling.

- Yearly Inspection: A full inspection of the installation as a whole must be done in order to check that it keeps all norm standards and that it has not suffered any alterations.